



Detector / Transmitter CO - NO - NO₂ and Freons



Presentation

Designed for commercial applications, OLCT 10 detector perfectly suit the protection of equipment and personnel in presence of combustion and exhaust gases or refrigerants (freons) in ambient air.

Rugged, small, easy to install and operate, these detectors combined with the MX 32 control unit meet demandinguser requirements.

Features

- Electrochemical and semiconductor sensors
- 4-20 mA output signal
- Dust and humidity resistant (IP65)
- Fast and accurate response
- Up to 5 detectors on same line (CO, NO, NO₂)

Applications

- Cold rooms
- Car parks

Whilst every effort has been made to ensure the accuracy of this specification, we cannot accept responsibility for damage, injury, loss or expense from errors or omissions. In the interest of technical improvement, this specification may be altered without notice.

For pricing or any further information, please contact Omni Instruments Ltd.

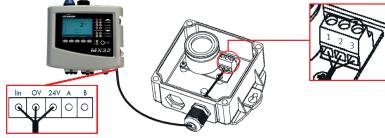


Contact Details: Tel: +44 1382 443000 Email: info@omni.uk.com Mailing Address: Unit 1, 14 Nobel Road, Wester Gourdie Industrial Estate, Dundee, DD2 4UH.

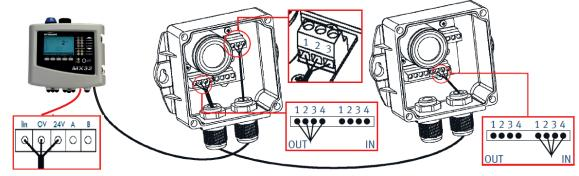
Website: www.omniinstruments.co.uk




Wiring of 1 OLCT 10 detector



Wiring in parallel of 2 OLCT 10 detecting same gas (CO, NO or NO₂)



Wiring of 1 OLCT 10 SC (with a semi-conductor cell)



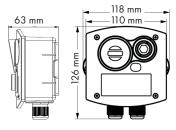
Technical features

	Electrochemical sensor	Semiconductor sensor		
Range	CO (0-300 ppm), NO (0-100 ppm), NO ₂ (0-30	ppm) R 134a, R404a, R22, R410a etc.		
Signal output	Normal operation 4-20mA (Fault < 0.5 mA or 23.2 mA)	Normal operation 4-20mA (Fault < 0.5 m/ 23.2 mA)	A or >	
Settings	 Without opening the enclosure by means of 2 potentiometers for zeroing and spanning 2 mA signal output in maintenance mode One dedicated connector to get a gas measurement 			
Power Supply	15 to 30 Vdc (nominal 24 Vdc)	15 to 30 Vdc (nominal 24 Vdc)	15 to 30 Vdc (nominal 24 Vdc)	
Consumption	30 mA max.	100 mA max.		
Cabling	2-wire, shielded, core size 0.9mm2 2 cable gland M16 (outer 4 to 8 mm)	3-wire, shielded, core size 0.9mm2 1 cable gland M16 (outer 4 to 8 mm)		
Dimensions (LxHxP)	118 x 126 x 63 mm	118 x 126 x 63 mm	118 x 126 x 63 mm	
Material	ABS	ABS		
IP rating	IP65	IP65		
Expected Lifespan	24 to 48 month, depending gas to detect	> 24 months	> 24 months	
Operating temperature	-20 to +55°C	-20 to +55°C	-20 to +55°C	
Operating humidity	15% HR to 90% HR	20% HR to 90% HR		
Pressure range	1 bar ± 10 %	1 bar ± 10 %		
Response Time	NO ₂ : T ₂₀ < 60s, NO : T ₂₀ < 120	O : T ₅₀ < 15s, Fréon R 134A : T ₅	< 30	

Certification

• Electromagnetic compatibility according to EN 50270:2015 (type2) Complies with EN 14624 for freon

Dimensions





For pricing or any further information, please contact Omni Instruments Ltd.



Contact Details: Tel: +44 1382 443000 Email: info@omni.uk.com

Website: www.omniinstruments.co.uk

Mailing Address: Unit 1, 14 Nobel Road, Wester Gourdie Industrial Estate, Dundee, DD2 4UH.