## TECHNICAL INFORMATION

#### **Senturion XPR08 Proximity Probe**

# CONDITION MONITORING SOLUTIONS



#### **Applications**

- Machine Shaft Position
- Turbine Differential Expansion
- Harsh Environments

#### **Features**

- Switch selectable system cable lengths 5m, 7m and 9m.
- LED indication of selected length.
- 3.5mm socket for gap voltage monitoring.
- Double screened cable for high noise immunity.
- Snap lock and shake proof cable connection.
- Excellent repeatability on replacement of probe, extension or driver.
- Compliant with standard API 670.

The XPR08 proximity probe system consists of a calibrated probe, extension cable and driver. Utilising the eddy current principle, this combination forms a tuned circuit with the target material and variations in probe face to target distance are detected in this circuit by the driver. This provides a linearised voltage output proportional to target gap with a nominal sensitivity of 1.97 mV/um and a range of up to 8.0 mm. This type of measurement system provides highly accurate (resolution typically to a few micro-meters) relative positional measurements, for harsh environments up to 180 °C.

The driver unit offers selectable system lengths of 5 m, 7 m or 9 m, with a front panel green LED indicating the selected option. The gap voltage monitoring socket assists with commissioning the probe system; a volt meter can be connected directly to the driver through the 3.5 mm standard audio socket to display the gap voltage at the point of installation and the probe mechanical gap can then be adjusted to suite the application.

The cable system incorporates snap lock connectors which require no torqueing and provide a shake proof solution important for heavy industrial applications. The double screened cable offers robustness in combination with high immunity to interference and optional stainless steel convoluted armour is available for applications or environments where cable protection is paramount.

For pricing or any further information, please contact Omni Instruments Ltd.



Contact Details: Tel: +44 1382 443000 Email: info@omni.uk.com

Wester Gourdie Industrial Estate,
Dundee DD2 4UH

Mailing Address: Unit 1, 14 Nobel Road,

Website: www.omniinstruments.co.uk

#### System Performance

Measurement Range: 8.0 mm

0.5 mm (20 mil) to 8.5 mm (335 Linear Range:

mil) from electrical null position.

Electrical null position: Approximately 0.20 mm from

target (Driver at 0 V).

Linearity: ± 1%, -1.5 V to -17.5 V (% of FS)  $\pm$  2%, -1.0V to -17.5 V

± 2%, 0 °C to +150 °C @ -10.0V

Std Sensitivity: 1.97 V/mm (50 mV/mil) ± 1 %

Resolution: <0.002 mm

Interchangability: Maximum interchangability error

> replacing either probe. extension cable or driver in calibrated system is ± 5 %.

Available system lengths: 5 m, 7 m and 9 m

Cable length tolerance

Probe (1 metre): 1.0 m to 1.5 m Cable Extension (4 metre): 4.0 m to 4.4 m Cable Extension (6 metre): 6.0 m to 6.6 m Cable Extension (8 metre): 8.0 m to 8.8 m

Frequency Response: DC to 5 kHz

Maximum Cable Length: 330 m based on 120 pF/m at

<10 kHz and 500 um pk-pk. 3000 m based on 120 pF/m at <1 kHz and 500 um pk-pk.

Reference Target Material: **ANSI 4140** 

Probe

Probe tip diameter: 20.0 mm

PPS 40 % Glass Filled Probe tip material:

Probe body material: 303 stainless steel

Probe body format: Straight Type

Cable type: Triaxial 75 Ohm Coaxial

FEP outer jacket 3.2 mm outer diameter

Convoluted Stainless Steel Armoured option:

6.4 mm outer diameter

Probe Resistance: 1.1 Ohms ± 0.2 Ohm

With 1.0 m cable

Operating Temp Range: -30 °C to +180 °C

Storage Temp Range: -40 °C to +180 °C

Minimum target size: 2 x probe tip diameter

Magnetic field effect: <1 % at 110 mT

Connector Female Miniature Coaxial

#### Driver

Linear voltage range: -2.0 V to -18.0 V for 0.50 mm

Standard Option (20 mil) to 8.5 mm (335 mil)

System length selection: Internal switch 5 m, 7 m or 9 m

System length indication: Green LED lamp

Power supply range: -16.0 Vdc to -28.0 Vdc

Note: Output voltage is limited to 1.2 V below supply voltage when supply is < -21.5 V.

Power supply:

sensitivity

< 0.3 mVout / Vsupply

Power consumption: 3 mA typ, 7 mA max

Output impedance: 75 Ohms

Monitor Output Impedance: 10 KOhm

Self Locking Miniature Male Sensor Connector type:

Coaxial

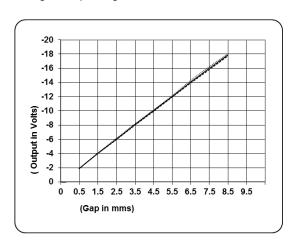
3.5 mm audio jack Monitor Connector type:

Mounting: Din Rail or Plate

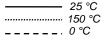
Mass: 250 grams

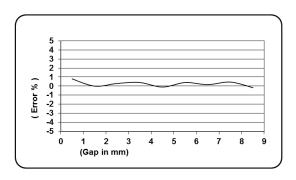
Operating Temp Range: -30 °C to +90 °C

Storage Temp Range: -40 °C to +90 °C



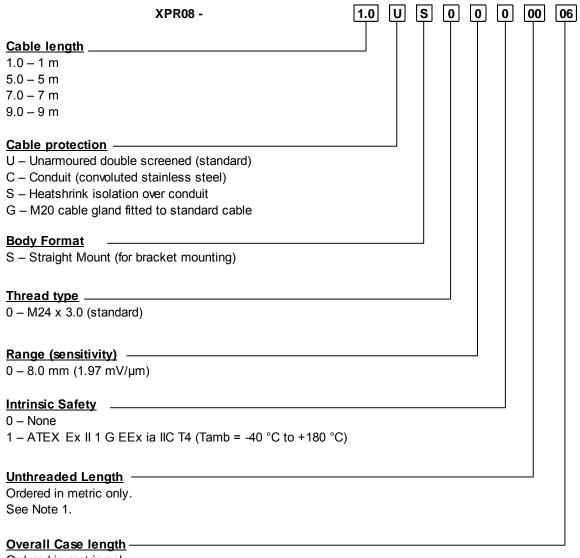
Typical 5m system performance





Typical 5m system performance

#### **Probe Ordering Information**



Ordered in metric only.

See Note 2.

#### Note 1 - Unthreaded Length Option **Metric Case**

Unthreaded length must be at least 20 mm less than the case length. Order in increments of 10 mm.

Maximum unthreaded length: 230 mm.

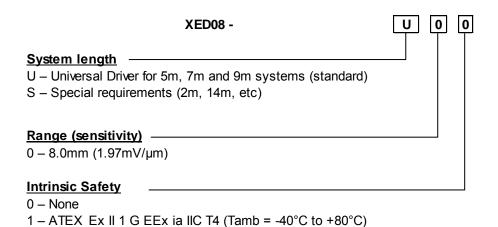
Minimum unthreaded length: 0 mm.

Example: 06 = 60 mm.

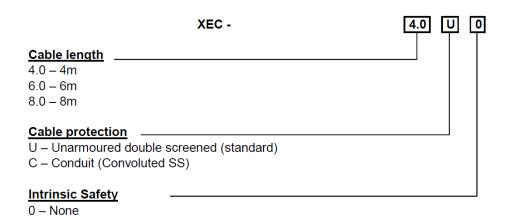
#### Note 2 - Overall Case Length Option **Metric Case**

Order in increments of 10 mm. Maximum length: 250 mm. Minimum length: 50 mm. Example: 08 = 80 mm.

#### **Driver Ordering Information**

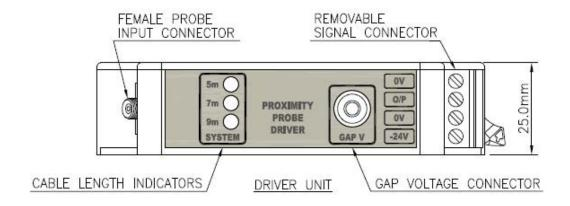


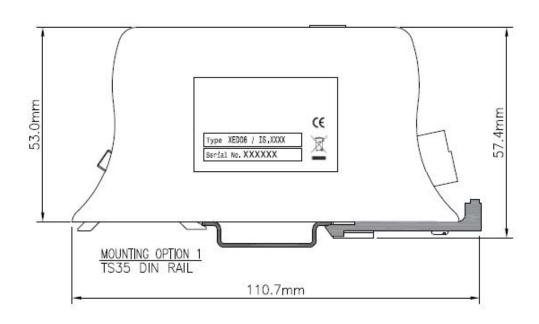
### Extension Cable Ordering Information

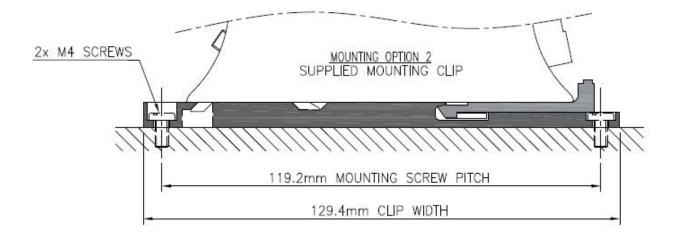


1 - ATEX Ex II 1 G EEx ia IIC T4 (Tamb = -40°C to +180°C)

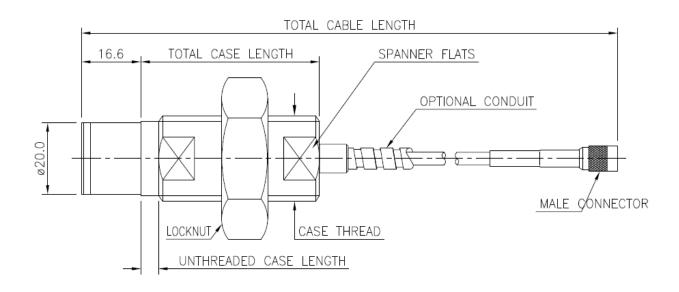
#### **Driver Mechanical Configuration**



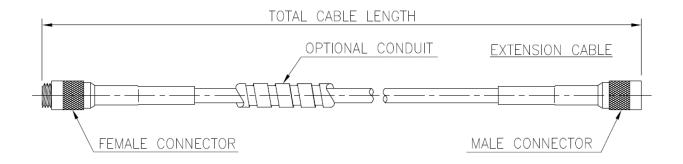




#### **Probe Mechanical Configuration**



#### **Extension Cable Mechanical Drawing**







Whilst every effort has been made to ensure the accuracy of this specification, we cannot accept responsibility for damage, injury, loss or expense from errors or omissions. In the interest of technical improvement, this specification may be altered without notice

#### For pricing or any further information, please contact Omni Instruments Ltd.



**Contact Details:** Tel: +44 1382 443000

Tel: +44 1382 443000 Email: info@omni.uk.com **Mailing Address:** Unit 1, 14 Nobel Road, Wester Gourdie Industrial Estate, Dundee, DD2 4UH.

Website: www.omniinstruments.co.uk